Enapter ENP-CAN Module Datasheet



CAN Bus Module

The CAN Bus Module is used to read data from devices such as vehicles, inverters, ventilation systems, valves, irradiance sensors, power meters and others. The CAN Bus Module sends the collected data to the Enapter Gateway and Cloud via secure wireless connection.

2019

Technical Data

Voltage	960 V DC
Wireless Communication	Wi-Fi 2.4 GHz
	Bluetooth 4.0 LE
Integrated connection type	CAN bus
Antenna connection type	SMA-F (module) – SMA-M (antenna)
Local signaling	1 LED (green) steady – correct operation
	blinking-establishing
	connection with server
	1 LED (red) module error
Current consumption	50 mA 12 V DC, max. 300 mA
Mounting	35 mm Din rail acc. to IEC 60715
Height	90.2 mm (3.55 inch)
Depth	57.5 mm (2.26 inch)
Width	18.1 mm (0.71 inch)
Net weight	$0.050 \mathrm{kg}$

Environmental Conditions


Ambient air temperature for operation	-40+60 °C
Ambient air temperature for storage	-40+60 °C
Relative humidity for operation	2090 %, without condensation
Relative humidity for storage	2090 %, without condensation
Operating altitude	02000 m
Storage altitude	03500 m
Pollution degree	2
IP degree of protection	IP20

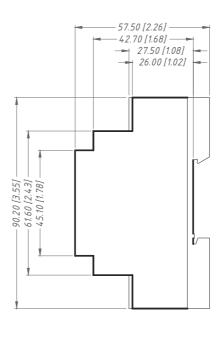
Connected device

Туре	Inverter
	Ventilation system
	Valve
	Irradiance sensor
	Power meter and others
Voltage supply	960 V DC when module and device
	powered from shared power supply
Connection	2-pin screw terminal block

Dimensions

The dimensions are in mm and in brackets in inch.



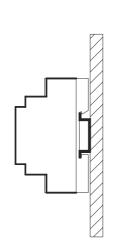


3

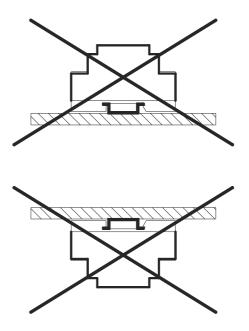
Mounting

The ENP-CAN Module must be horizontally mounted on 35 mm DIN rail according to IEC 60715.

Correct Mounting Position



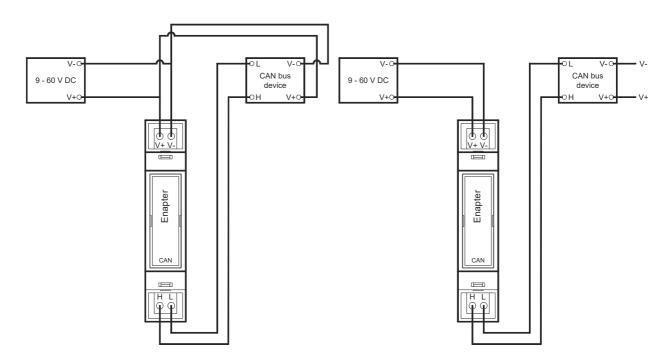
Incorrect Mounting Position



Connection Examples

Module and device powered from shared power supply.

Module and device powered from independent power supplies.



Note: 1 Amp Circuit Breaker recommended to use on power line for the ENP-CAN Module.

Standards

Wi-Fi protocols – 802.11 b/g/n/e/i (802.11n up to 150 Mbit/s).

Bluetooth protocols – Bluetooth v4.2 BR/EDR and BLE specification.

Warnings



Alternating current voltage of 110 – 220 V is potentially lethal!



All works on assembly and installation should be performed only with a disconnected power supply!



The installation and assembly of electrical equipment must be carried out by electrically qualified persons.

The appearance of the product may differ from the images presented on the website or in this manual. The discrepancy between the appearance and packaging of the goods with a picture and description on the website or this manual is not an indication of poor quality goods. The manufacturer reserves the right to make changes to the design and packaging of the product without prior notice.

2019